### **Attachments**



#### POWERFUL.

The **TF Series** combines strong hydraulic pumps and rotating teeth which provides cutting power for grass, weeds, reeds, bamboo and small hardwood trees of up to 20 cm / 8 in.

#### CONTROL.

The front breaker bar provides leverage in helping push materials over and the front teeth provide control of cut materials from falling to the sides.



The optimized power transmission system features 4 belts to offer maximum reliability.







#### **DURABILITY.**

The hydraulic adjustable cover plate provides maximum impact protection to the internally integrated lifting cylinder.



Disponibile in 3 diverse larghezze di taglio: 125 cm, 130 cm, and 150 cm: di taglio TE 125, TE 130 and TE 150.

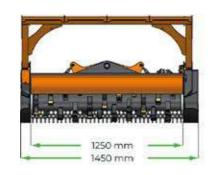


#### PRECISION MULCHING.

Strong and durable teeth reinforced with high resistance steel, combined with a fixed set of counter-rotating teeth result in a fine mulch.

## Attachments – MDB TF Series

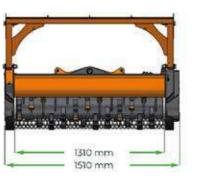
# TECHNICAL SPECIFICATIONS





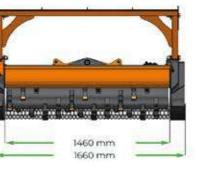


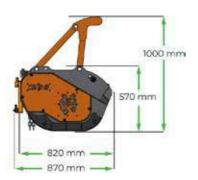
































4